PaintChecker Industrial Sensors



Whether it's glossy paint, rough powder coating, thick glass ceramic, tiny components or application in the tightest of spaces, we offer the right sensors for every application - small, light, eye-safe, and ideally suited for robot mounting.



HIGHLIGHTS

- Robust, photo-thermal measurement process for various material combinations
- Maximum durability, energy efficiency and vibration resistance thanks to semiconductor light sources
- Small measurement spot for corners, edges and hard-to-reach areas
- Compact design can be used in the tightest of spaces
- Minimum weight ideal for robot mounting
- High-power versions for thick layers and large measuring distances
- Eye-safe models, with patented LARES technology



PaintChecker Industrial Laser Sensors

The OptiSense laser sensors use a diode laser as a light source - with all the advantages of semiconductor technology, such as long durability, high efficiency and absolute vibration resistance. We have versions with a tiny measurement spot for micro-mechanical applications and special angle sensors with folded optics and a particular small measurement distance that can be used even in the tightest of spaces. Models equipped with the eye-safe LARES® technology, which protects eyes, can be operated without any further protective measures.



PaintChecker Industrial *LED Sensors*

Our LED sensors have a larger measurement field than laser versions and are particularly suitable for rough and grainy surfaces of powders and pastes. Depending on the coating material, you can select between infrared and UV excitation models. Of course, coatings on non-metallic surfaces can be measured as well. The compact sensors in the cube-shaped housing offer particularly flexible mounting thanks to the selectable orientation of the cable connector. At the same time, the large contact area ensures optimal heat dissipation.



PaintChecker Industrial *High-power Variants*

Photo-thermal measurements on thick layers containing large amounts of glass or metal require stronger lighting. In addition, the power requirement increases with the distance between the sensor and the component.

For these applications, high-power sensors with the same external dimensions are available, which, in addition to more power output and a larger measurement distance, also feature a higher energy density, so that in many cases precise positioning of the part to be measured is not required.

PaintChecker Industrial Sensors



Technical Data Industrial Sensors												
Model	Angle- LLP1.6	Angle- LHP1.6	Tube- LLP3.5	Tube- LHP3.5	Tube- LHP10	Cube- LEDR3.3	Cube- LEDB3.3					
Order number	S21-0700- 003	S21-0700- 007	S21-0700- 004	S21-0700- 005	S21-0700- 006	S21-0600- 005	S21-0600- 006					
Design	Laser,	Angle		Laser, Cylinde	LED, Cube							
Measurement range	1 - 1000 μm											
Measurement rate	max. 2.5 Hz											
Measurement time	125 - 1000 ms											
Duty Cycle	33 %											
Max. On-time	1s											
Operating mode	pulsed operation											
Resolution	1 % of reading (typical)											
Accuracy	3 % of reading (typical)											
Measuring distance from lens	16	mm	35	mm	100 mm	33 mm						
Distance tolerance	± 1	mm	± 2.5 mm ± 5 mm			± 3 mm						
Angular tolerance	± 15 °											
Size of measuring field Ø	0.2	mm	0.3	mm	0.5 mm	1 r	nm					
Optical power	650 mJ	1250 mJ	650 mJ	1250 mJ	1250 mJ	1150 mJ	250 mJ					
Wavelength			1470 nm 980 nm 365 nm									
Laser class	1M	3R	1M	3R		Risk 1	Risk 3					
Eye safety	yes	no	yes	no		yes						
Dimensions (L x W x H)	87 x 28	x 41 mm	Ø30 x 102 mm			50 x 51.6 x 55 mm						
Weight	18	0 g	150 g 280 g				0 g					
IP Code			IP 50									



Safety Redefined LARES®-technology

OptiSense LARES® stands for LAser Radiation Eye Safety and is the intelligent solution to ever-increasing requirements in the field of person and eye protection, which set the strictest standards, especially when handling lasers.

Thanks to our patented LARES® technology, operators, machinery and environment at the manufacturing and processing location are reliably protected.

All sensors with the LARES® logo are eyesafe. They can be used directly and without any restrictions in almost all areas of application and can be operated without anytechnical protection measures.

The designation of a laser protection supervisor, which is mandatory for laser radiation hazardous to eyes, and the briefing and instructing the operating personnel, which must be properly documented, can thus be omitted with.

Delivery Contents & Accessories

Delivery Contents

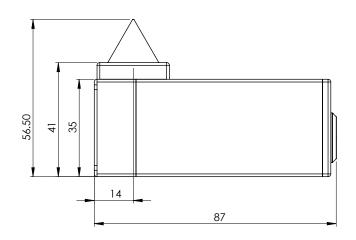
Sensor

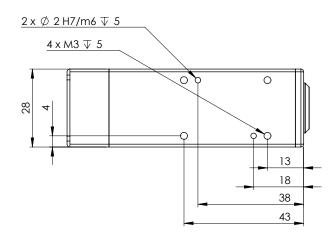
Accessories

- Cable
- Sensor holder on request

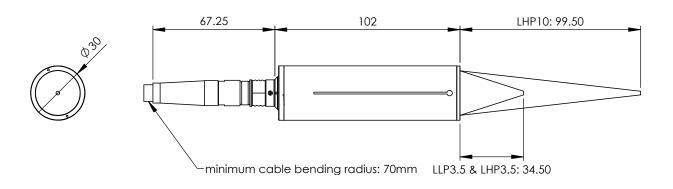


Dimensional Drawing Industrial Sensors | Angle LLP1.6, LHP1.6

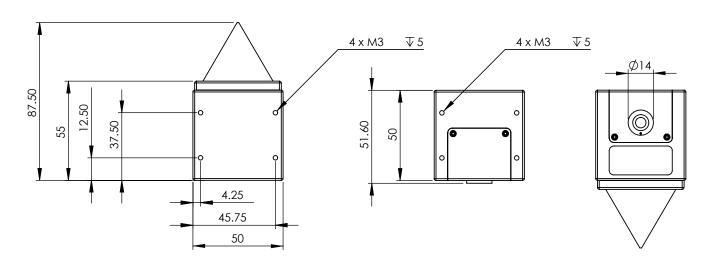




Dimensional Drawing Industrial Sensors | Tube LLP3.5, LHP3.5, LHP10



Dimensional Drawing Industrial Sensors | Cube LEDB3.3, LEDR3.3



PaintChecker Industrial Sensors



Application Matrix Industrial Sensors												
Substrate	Coating	Coating Condition	Angle- LLP1.6	Angle- LHP1.6	Tube- LLP3.5	Tube- LHP3.5	Tube- LHP10	Cube- LEDR3.3	Cube- LEDB3.3			
Metal	CDC	dry	•									
	Pigmented paint	wet / dry	•		•		•	•				
	Clear coat	wet / powdered	•				•					
	UV paint	wet / cured	•	•	•		•	•				
	Zinc dust	dry	•		•		•					
	Bonding agent	wet / cured					•	•				
	Powder coating	powdered					•	•				
	Adhesive	wet / dry			•		•	•				
	Rubber coating	dry			•		•	•				
Rubber	Bonded coating	dry			•							
	Adhesive	wet / cured			•							
Ceramic	Pigmented paint	dry										
	Powder slurry	pre-dried					•	•				
	Conductive paste	pre-dried	•		•		•	•				
Glass	Pigmented paint	wet / dry	•		•			•				
	Bonding agent	pre-dried	•		•			•				
	Conductive paste	pre-dried	•		•			•				
Plastic	Bonding agent	wet / dry					•	•				
	Laser paint	dry	-									
	Clear coat	wet / dry			•		•					
	Powder coating	powdered					•					
	Rubber coating	dry					•					

 $\label{thm:continuous} \mbox{Note: Some applications require special system calibration, which OptiSense offers.}$

Available from:



+1-888-214-6090 sales@rhopointamericas.com www.rhopointamericas.com



OptiSense is certified according to DIN EN ISO 9001:2015 WEEE-Reg.-No. DE 69647320 OptiSense GmbH & Co. KG

Annabergstraße 120 45721 Haltern am See GERMANY Phone +49 2364 50882-0 Mail info@optisense.com Web www.optisense.com



